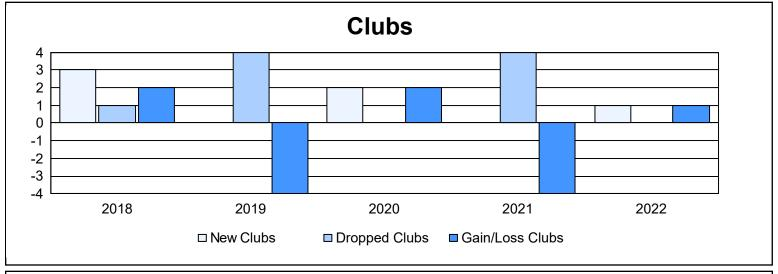
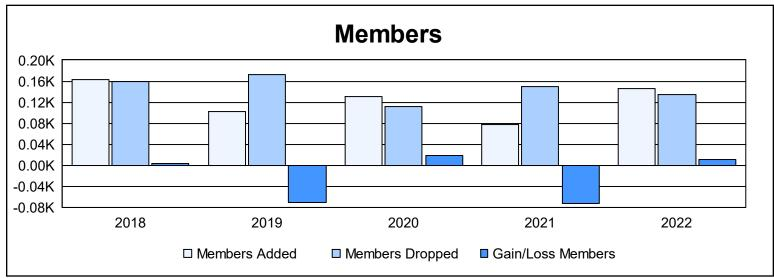
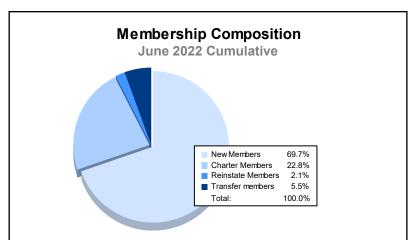
District 14 D

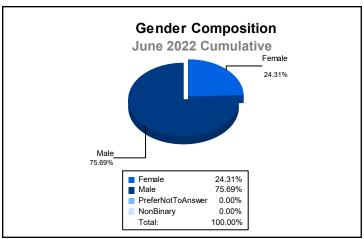
As of June 2022 Cumulative

| Year | New Clubs | Dropped Clubs | Gain/ Loss Clubs | New Members | Charter Members | Reinstate Members | Transfer Members | Total Member Added | Total Members Dropped | Gain/ Loss Members |
|-----------|--------------|------------------|------------------------|----------------|--------------------|----------------------|---------------------|--------------------------|-----------------------------|--------------------------|
| 2017-2018 | 3 | 1 | 2 | 82 | 68 | 4 | 9 | 163 | 159 | 4 |
| 2018-2019 | 0 | 4 | -4 | 80 | 11 | 4 | 7 | 102 | 173 | -71 |
| 2019-2020 | 2 | 0 | 2 | 63 | 56 | 4 | 8 | 131 | 112 | 19 |
| 2020-2021 | 0 | 4 | -4 | 64 | 6 | 1 | 6 | 77 | 150 | -73 |
| 2021-2022 | 1 | 0 | 1 | 101 | 33 | 3 | 8 | 145 | 134 | 11 |
| Average | 1 | 2 | -1 | 78 | 35 | 3 | 8 | 124 | 146 | -22 |









MBR0065 Page 2 of 2 8/10/2022 3:04:33PM